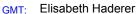


MONTHLY MEMBERSHIP PROGRESS REPORT

District 105SE

Results as of: 8/31/2015

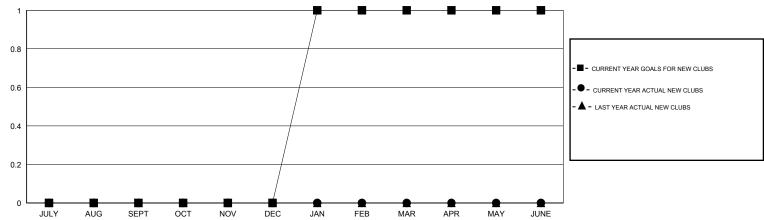


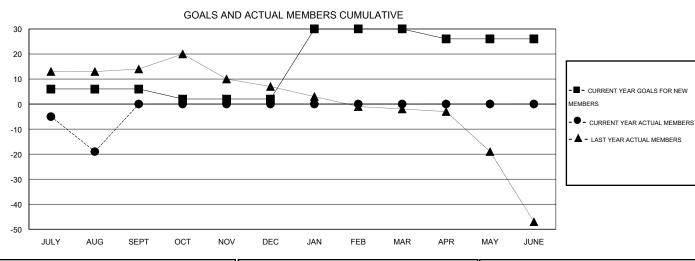
LOCATION ENGLAND

GMT CA 4

		Clubs			Members					
RESULTS FOR 2015-2016					RESULTS FOR 2015-2016					
QUARTER	NEW CLUB GOAL	NEW CLUBS	DROPPED CLUBS	NET GAIN/LOSS	QUARTER	NEW MEMBER GOAL	CHARTER AND NEW MEMBERS ADDED	DROPPED MEMBERS	NET GAIN/LOSS	
JULY/AUG/SEPT	0	0	1	-1	JULY/AUG/SEPT	6	16	35	-19	
OCT/NOV/DEC	0	0	0	0	OCT/NOV/DEC	-4	0	0	0	
JAN/FEB/MAR	1	0	0	0	JAN/FEB/MAR	28	0	0	0	
APR/MAY/JUNE	0	0	0	0	APR/MAY/JUNE	-4	0	0	0	

GOALS AND ACTUAL NEW CLUBS CUMULATIVE





DROPPED CLUBS: 1		12 CLUBS OF 66 ADDED 1 OR MORE NEW MEMBERS	GENDER DISTRIBUTION MALE 1,174 (74.54%)		
DROPPED MEMBERS			FEMALE	401 (25.46%)	
DECEASED CLUB CANCELLED	4 0	CLICK HERE FOR HEALTH ASSESSMENT DATA	FAMILY UNIT MEMBERS HEAD OF HOUSEHOLD		176 88
OTHER TOTAL	31 35		NON-HEAD OF HOUSEHOL	D	88